

Arteor™

automatic switches, single pole latching relays, time delay switch and visual indication









Arteor™

visual indication (continued)





Cover plates selection chart (p. 262-265)

Technical data (p. 240)

Pack	Cat.Nos	Automatic switches - 100/240 V \sim
		IR detection Adjustable detection distance from 3 to 10 m Horizontal detection angle: 180° Adjustable luminosity threshold: 3 to 1000 lux Time delay adjustable from 1 s to 16 min Cycle repeated as long as movement is detected Possible remote manual control with N/C push-button Integrated self-protection against overloads and short-circuits Installation in box min. depth 40 mm recommended 2 modules 45 x 45 mm
	White Magnesium	With neutral, 3-wire - 1000 W
1 /20	5720 53 5740 61	Operates: - up to 1000 W incandescent and halogen lamps - up to 500 VA ELV halogen



lamps with ferromagnetic or electronic transformer, fluorescent tubes and compact fluorescent lamps

Without neutral, 2-wire - 400 W



Operates: - up to 400 W incandescent and

halogen lamps - up to 400 VA ELV halogen lamps with ferromagnetic or electronic

			,
	White	Magnesium	
1 /20	5722 27	5727 27	Q
			8

1/20

Single pole latching relays



10 A - 250 V ~ - 50/60 Hz With integrated push-button Intensity 0.04 A 2 modules 45 x 45 mm

	White	Magnesium	;
1 /20	5720 55	5740 84	[

Time delay switch

Interference suppression conforming to standard EN 55022




For timer control of a circuit with the following loads:
- 1000 W incandescent and

halogen 230 V√

- 2300 W resistive (heating) - 400 VA fluorescent and ELV halogen Adjustable from 25 s to 15 min It is possible to install a number of timer switches in parallel on the same circuit 2-wire installation in box min. depth 40 mm With integrated LED 2 modules 45 x 45 mm

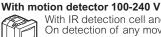
Cover plates selection chart (p. 262-265) Technical data (p. 240)

Pack	Cat.Nos	Miniature emergency lighting unit
1 /20	White 5722 22	Illuminates automatically upon power failure Unclips from frame to become portable Can be permanently attached to frame LEDs indicating mains and charging status
		Skirting lights



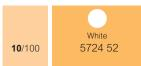
3 modules 67.5 x 45 mm For installation close to obstacles

With white LED



With IR detection cell and LED On detection of any movement, it automatically creates an illuminated pathway

The function is equipped with an audible signal that can be disengaged



Illuminated lighting unit



230 V - 1 W Supplied with 4 coloured labels 1 module 22.5 x 45 mm


	White
10 /100	5724 53
10 /100	5722 23

Overdoor lighting units

Supplied with diffusers and LED 2 modules: 45 x 45 mm



Red diffuser White diffuser



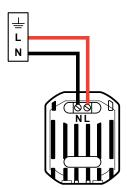




ArteorTM skirting light with indiator + detector

■ Technical data

Cat.Nos 5722 26/5727 26



Installation precautions

